

Las Vegas REALTORS® December 2022 Statistics

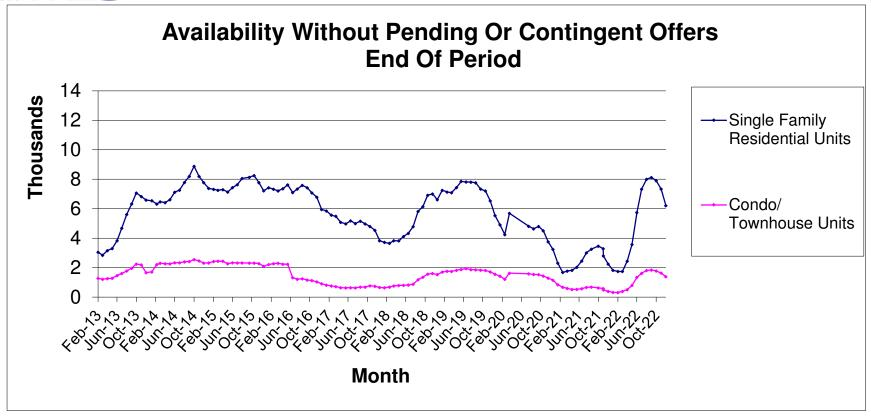
	Single Family Residential Units				Condo/Townhouse Units			
AVAILABILITY AT END OF PERIOD		Dec 22	Change from Nov 22	Dec 21		Dec 22	Change from Nov 22	Change from Dec 21
# of available units listed		8,090	-14.0%	+41.7%		1,916	-10.3%	+44.9%
Median list price of available units	\$	465,000	-1.1%	+1.1%		280,000	+0.1%	+14.3%
Average list price of available units	\$	687,544	-0.2%	-3.6%		325,134	+1.3%	+12.6%
*AVAILABILITY AT END OF PERIOD		Dec 22	Change from Nov 22	Change from Dec 21		Dec 22	Change from Nov 22	Change from Dec 21
# of available units listed w/o offers		6,211	-15.4%	+175.9%		1,390	-14.9%	+259.2%
Median list price of available units w/o offers	\$	475,000	-0.8%	-12.8%	\$	284,738	+1.7%	+16.2%
Average list price of available units w/o offers	\$	722,088	-0.3%	-22.9%	\$	320,330	-0.9%	-6.2%
NEW LISTINGS THIS PERIOD		Dec 22	Change from Nov 22	Change from Dec 21		Dec 22	Change from Nov 22	Change from Dec 21
# of new listings		1,677	-20.0%	-23.6%		455	-7.5%	-25.3%
Median price of new listings	\$	449,900	-2.2%	+3.4%	\$	270,000	+1.0%	+10.2%
Average price of new listings	\$	599,562	-2.7%	+7.2%	\$	302,852	+3.5%	+16.5%
UNITS SOLD THIS PERIOD		Dec 22	Change from Nov 22	Change from Dec 21		Dec 22	Change from Nov 22	Change from Dec 21
# of units sold		1,534	+0.9%	-51.7%		392	-15.2%	-52.6%
Median price of units sold	\$	425,000	-1.4%	+0.0%	\$	246,950	-5.0%	+2.0%
Average price of units sold	\$	513,522	-2.9%	+1.4%	\$	258,542	-5.1%	-3.4%
TIME ON MARKET FOR UNITS SOLD THIS PERIOD		Dec 22	Nov 22	Dec 21		Dec 22	Nov 22	Dec 21
0-30 days		40.8%	47.0%	75.1%		41.8%	49.1%	79.7%
31-60 days		27.2%	26.6%	15.1%		25.0%	27.3%	10.9%
61-90 days		15.6%	13.0%	5.9%		17.9%	14.7%	5.3%
91-120 days		8.2%	8.0%	2.0%		7.9%	4.1%	2.2%
121+ days		8.2%	5.5%	1.9%		7.4%	4.8%	1.9%
	·		T = -					
TOTAL HOME SALES DOLLAR VALUE FOR		Dec 22	Change from			Dec 22	Change from	Change from
UNITS SOLD THIS PERIOD			Nov 22	Dec 21	<u> </u>		Nov 22	Dec 21
	\$	787,743,116	-2.1%	-51.1%	\$	101,348,503	-19.5%	-54.2%

^{*}This category reflects the existing market availability of listings without pending or contingent offers.

Source: Greater Las Vegas Association of REALTORS®

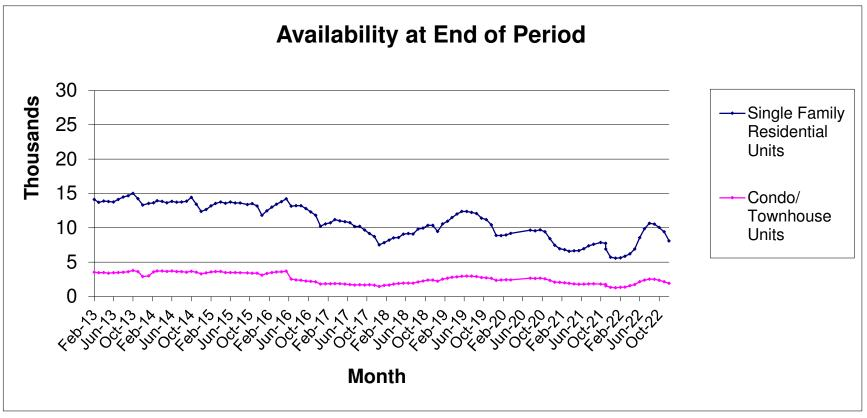
For media inquiries, please call George McCabe, with B&P Public Relations, at (702) 325-7358.





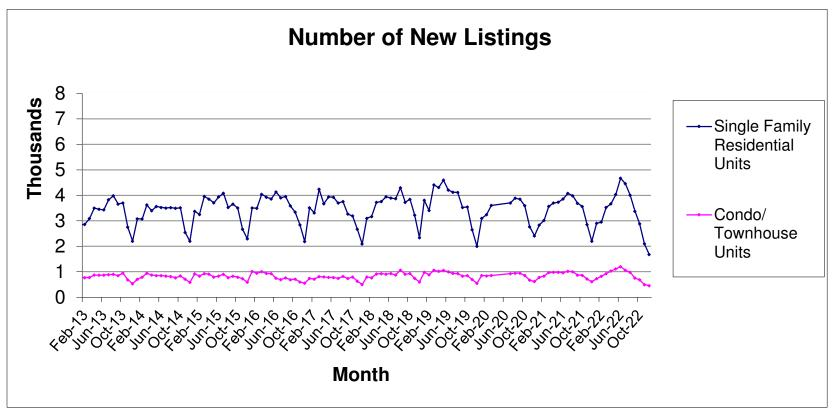
For media inquires, please call George McCabe, B&P Public Relations, at (702) 325-7358.





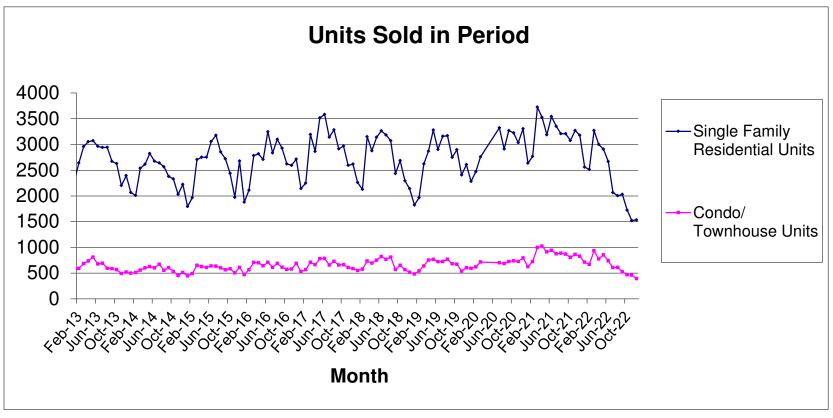
For media inquires, please call George McCabe, B&P Public Relations, at (702) 325-7358.





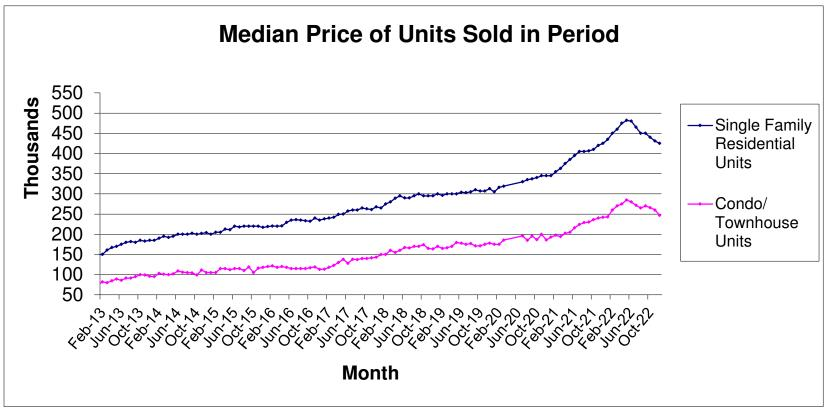
For media inquires, please call George McCabe, B&P Public Relations, at (702) 325-7358.





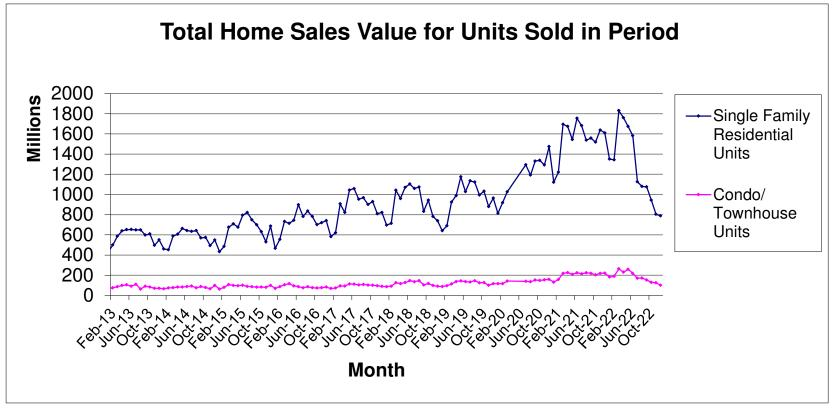
For media inquires, please call George McCabe, B&P Public Relations, at (702) 325-7358.





For media inquires, please call George McCabe, B&P Public Relations, at (702) 325-7358.





For media inquires, please call George McCabe, B&P Public Relations, at (702) 325-7358.